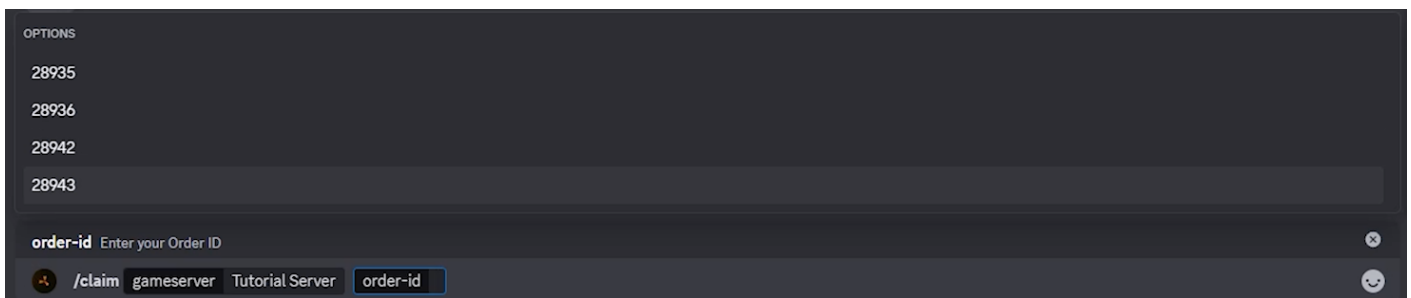


Redeeming Tip4Serv Purchases

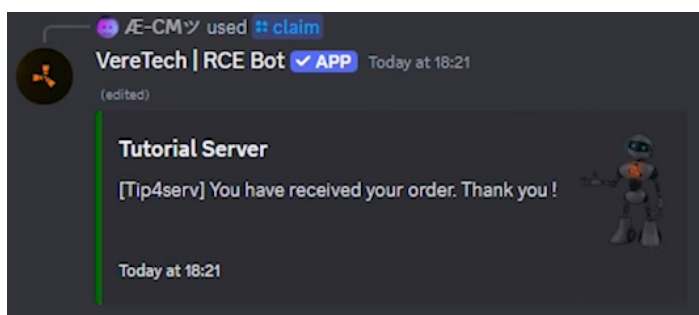
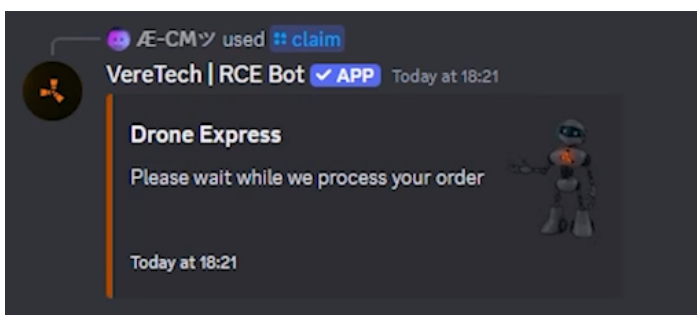
Claiming

For you to claim items following your purchases, you will be required to return to the Discord server for the gameserver you are playing and you will need to use the command [/claim](#), this is true for BOTH items AND subscriptions.

Once you have used the command you will need to select the gameserver on which you wish to redeem it and then the order-id will be an auto populated list, listing all of the orders, please see below;



Once you select their order and hit enter, you will receive a notification showing its been processed and then again confirming its delivery; as below;



Please Note: If your order contained an item AND a subscription then these will ALWAYS be separated into 2 order ID's.

If there are any concerns or repetitive failures and/or errors then please reach out to your gameservers Admin team for their support.

Revision #1

Created 20 September 2024 10:15:11 by dashiiboii

Updated 20 September 2024 10:17:03 by dashiiboii